# HIGH EFFICIENCY RESIDENTIAL BOILERS





**CON-X-US®** REMOTE CONNECT CAPABLE

**LOCH-N-LINK**™ USB DRIVE SETUP

**3 SETPOINTS WITH OUTDOOR RESET CURVES** 

DHW RECIRCULATION PUMP CONTROL

FLOOR-STANDING FIRE TUBE DESIGN

6 MODELS: 55,000 - 285,000 BTU/HR

**10:1 TURNDOWN RATIO** 

**DIRECT-VENT FLEXIBILITY TO 100 FEET** 









MONEY-SAVING 95% EFFICIENCY AND EASIER THAN EVER TO INSTALL

The KNIGHT® floor-standing fire tube-boiler features reduced installation footprint for flexibility in boiler placement. Plus, all connections are on the top and left side, so KNIGHT is an easy drop-in replacement for older, less efficient boilers. Six models offer inputs from 55,000 to 285,000 Btu/hr.

# **USE EXISTING PIPING TO REDUCE COSTS**

The KNIGHT fire tube boiler operates with low pressure drop. The design incorporates a small volume of water in the heat exchanger. This allows the boiler to be installed in a primary/secondary or a full-flow piped system. There is no need to change the piping to accommodate the boiler. The boiler adapts to the system. This flexibility allows for a faster, more cost-effective boiler upgrade.

# 10:1 TURNDOWN RATIO OPTIMIZES PERFORMANCE

Modulation turndown up to 10:1 means the firing rate automatically changes as the heat load varies. A KHN110 KNIGHT boiler fires at its maximum 110,000 Btu/hr rate when load is highest, then "turns down" to as low as 10% (11,000 Btu/hr) as load decreases. A modulating boiler runs smoothly and efficiently, without frequent on/off cycling.

# SAFE, RELIABLE NEG/REG TECHNOLOGY

KNIGHT boilers can operate with low gas supply pressure. **Neg**ative **Reg**ulation uses a pre-mix gas system instead of relying on utility pressure through the gas valve. The result is steady operation in low gas pressure systems or when gas demand is highest. Automatic fan control fine-tunes the air/fuel ratio, providing superior combustion throughout the operating range.

## SUPERIOR DIRECT-VENTING FLEXIBILITY


KNIGHT boilers can be installed with direct-vent air intake and exhaust runs up to 100 equivalent feet, using PVC, CPVC, polypropylene or AL29-4C stainless steel vent pipe.

## **Venting Options**

- > Direct Vent Vertical
- > Vertical w/Sidewall Air
- > Concentric Direct Vent Sidewall
- > Direct Vent Sidewall



> Alternate Concentric Vertical









From wherever you are, the CON·X·US® option lets you use any Internet-capable device to link up with the SMART SYSTEM<sup>™</sup> on an unlimited number of KNIGHT<sup>®</sup> boilers.

- Do regular CON·X·US checks for all your KNIGHT customers, and let them know you're monitoring their boiler's performance.
- hot water, reset curves, pump delays and more, using the CON·X·US interactive display.
- > Adjust setpoints, domestic > Status alerts via text or e-mail let you know when a KNIGHT boiler needs attention.

With CON·X·US, you're always in touch and in control. Optional CON·X·US control board is sold separately.







# THE ULTIMATE IN BOILER CONTROL & MONITORING

The industry's most advanced boiler control system now includes the CON·X·US® Remote Connect option and LOCH-N-LINK<sup>™</sup> Flash Programming feature. See back cover for a complete list of SMART SYSTEM™ functions and features.

# **COLOR-CODED LCD DISPLAY**







Blue Screen Normal system operation Yellow Screen Maintenance due shows installer name & number

Red Screen Lockout mode



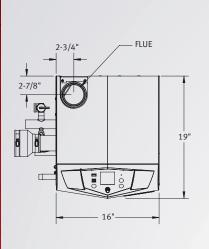


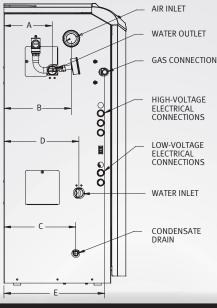
Use a USB drive to name, store and easily manage multiple proven parameter sets. Quickly upload them via the front panel port, reducing installation and programming time.



P. Continued

## KNIGHT® Boiler Dimensions and Specifications\*







	Input MBH		Heating																	
Model Number	Min	Max	AFUE%	Capacity MBH	Net MBH	A	В	С	D	E	F	G	Н	1	J	Gas Connect.	Water Connect.	Air Inlet	Vent Size	Shipping Weight
KHN055	8.3	55	95	51	44	6"	8-3/8"	11-1/8"	10-1/2"	13-1/4"	37-1/2"	32-5/8"	32-1/4"	13-1/4"	3-3/8"	1/2"	1"	2"	2"	160
KHN085	8.5	85	95	79	69	6"	8-3/8"	11-1/8"	10-1/2"	13-1/4"	37-1/2"	32-5/8"	32-1/4"	13-1/4"	3-3/8"	1/2"	1"	2"	2"	165
KHN110	11	110	95	102	89	7-3/8"	9-3/4"	11-1/8"	10-5/8"	14-5/8"	37-3/4"	33"	32-1/2"	14"	4-5/8"	1/2"	1"	3"	3"	170
KHN155	15.5	155	95	144	125	7-3/8"	9-3/4"	11-1/8"	10-5/8"	14-5/8"	37-3/4"	33"	32-1/2"	14"	4-5/8"	1/2"	1"	3"	3"	175
KHN199	19.9	199.9	95	185	161	7-1/2"	10-1/2"	11-1/8"	11-5/8"	15-3/8"	38"	33"	32-3/4"	14"	4-5/8"	1/2"	1-1/4"	3"	3"	195
KHN285	28.5	285	95	264	229	7-1/2"	10-1/2"	11-1/8"	11-5/8"	15-3/8"	38"	33"	32-3/4"	14"	4-5/8"	1/2"	1-1/4"	3"	3"	205

<sup>\*</sup>Information subject to change without notice. Change "N" to "L" for LP gas models.

## SMART SYSTEM™ FEATURES

## > Smart System Digital Operating Control

Multi-Color Graphic LCD Display w/Navigation Dial, Soft Keys and Loch-N-Link™ USB programming

#### > Three Boiler Setpoint Temperature Inputs

Plus Domestic Hot Water Prioritization

#### > Built-in Cascading Sequencer for up to 8 Boilers, with Cascade Redundancy

Multiple Size Boiler Cascade Lead Lag Efficiency Optimization

Front End Loading Capability

## > Outdoor Reset Control with Outdoor Air Sensor

Programmable for Three Reset Temperature Inputs

#### > Programmable System Efficiency Optimizers

SH Night Setback

**DHW Night Setback** 

Anti-Cycling

Outdoor Air Reset Curve

Ramp Delay

Modulation Factor Control

**Boost Temperature & Time** 

## > Four Pump Control

System Pump with Parameter for Continuous Operation Boiler Pump with Variable Speed Control

Domestic Hot Water Pump

**Domestic Hot Water Recirculation** 

## > Domestic Hot Water Prioritization

DHW tank piped with priority in the boiler loop DHW tank piped as a zone in the system with the pumps controlled by the SMART SYSTEM

**DHW Modulation Limiting** 

Separately Adjustable Space Heat/DHW Switching Times

## > Building Management System Integration

0-10 VDC Input to Control Modulation or Setpoint 0-10 VDC Modulation Rate Output 0-10 VDC Input to Enable/Disable Call for Heat

## > Access to BMS Settings through Graphic LCD Display

#### > High-Voltage Terminal Strip

120 VAC / 60 Hertz / 1 Phase Power Supply Three Sets of Pump Contacts

## > Low-Voltage Terminal Strip

DHW Recirculation Pump Start/Stop

24 VAC Device Relay

**Proving Switch Contacts** 

Flow Switch Contacts

Alarm on Any Failure Contacts

**Runtime Contacts** 

**DHW Thermostat Contacts** 

3 Space Heat Thermostat Contacts

System Sensor Contacts

**DHW Tank Sensor Contacts** 

Outdoor Air Sensor Contacts

Cascade Contacts

0-10 VDC BMS External Control Contact

0-10 VDC Boiler Rate Output Contacts

0-10 VDC Variable Speed System Pump Signal Input 0-10 VDC Signal to Control Variable Speed Boiler Pump

Modbus Contacts

## > Time Clock

#### > Data Logging

Hours Running, Space Heating Hours Running, Domestic Hot Water Ignition Attempts Last 10 Lockouts

#### > Maintenance Reminder

Custom Maintenance Reminder with **Contractor Contact Information** Installer Ability to De-activate Service Reminder

# > Low-Water Flow Safety Control & Indication

## > Password Security

## > Customizable Freeze Protection Parameters

# STANDARD FEATURES

## > ENERGY STAR Most Efficient Product

> 95% DOE AFUE Efficiency

## > Modulating Burner with up to 10:1 Turndown

Direct Spark Ignition Low NOx Operation

## > ASME Stainless Steel Heat Exchanger

30 PSI ASME Relief Valve

#### > Vertical & Horizontal Direct Vent

PVC, CPVC, Polypropylene or SS Venting up to 100 feet

## > Smart System Control

## > Condensate Trap

## > Other Features

Automatic Reset High Limit Adjustable High Limit w/Manual Reset **Boiler Circulating Pump** 

Zero Clearances to Combustible Materials

12-Year Limited Warranty (See Warranty for Details)

5-Year Limited Parts Warranty

## **OPTIONAL EQUIPMENT**

CON·X·US® Remote Connectivity

**Modbus Communication** 

BACnet MSTP

Flow Switch

Low-Water Cutoff w/Manual Reset & Test

Alarm Bell

Concentric Vent Kit

SMART SYSTEM<sup>™</sup> PC Software

Condensate Neutralization Kit

BMS Gateway to LON or BACnet IP

Multi-Temperature Loop Control

Sidewall Vent Termination Wireless Outdoor Sensor

LP Gas Conversion Kit

## > Firing Codes

M9 Standard Construction M7 California Code













